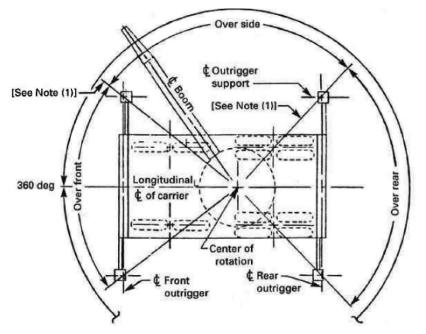
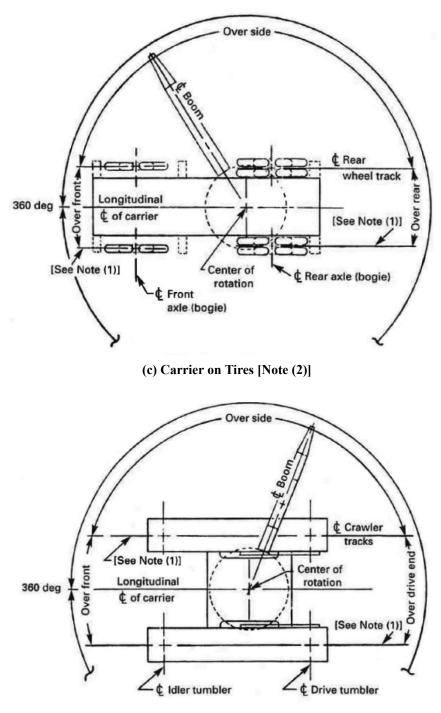


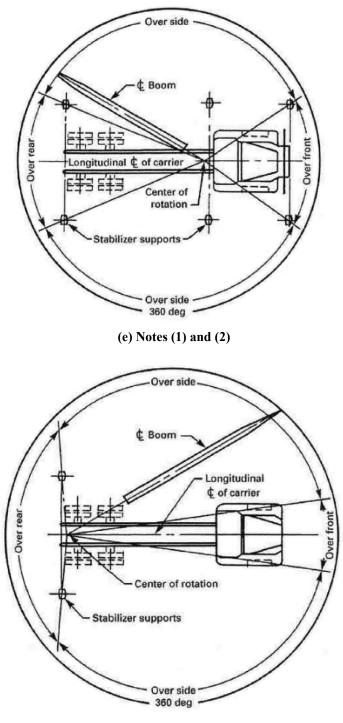
(a) Carrier on Outriggers - Front Outrigger Behind of Front Wheels [Note (2)]



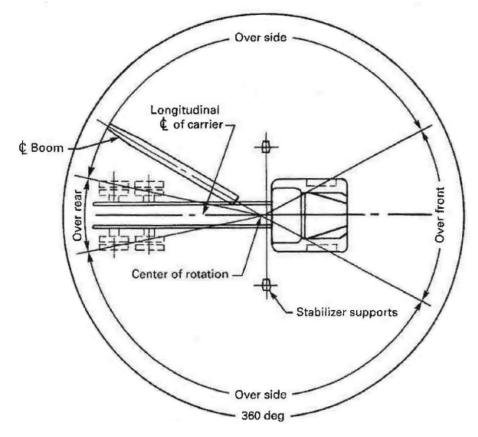
(b) Carrier on Outriggers - Front Outriggers Ahead of Front Wheels [Note (2)]







(f) Notes (1) and (2)



(g) Notes (1) and (2)

Notes: (1) These lines determine the limiting position of any load for operation within the working areas indicated. (2) Configurations that deviate sufficiently from the work areas shown in these figures must have their working areas defined by appropriate sets of diagrams supplied by the manufacturer or an RPE.

[Statutory Authority: RCW 49.17.010, 49.17.040, 49.17.050, 49.17.440, 49.17.060, and 29 C.F.R. 1926, Subpart CC. WSR 12-01-086, § 296-155-56435, filed 12/20/11, effective 2/1/12.]

Reviser's note: The brackets and enclosed material in the text of the above section occurred in the copy filed by the agency.